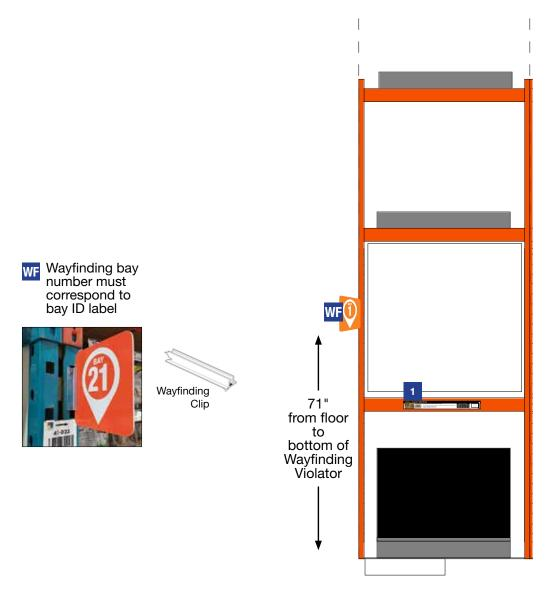
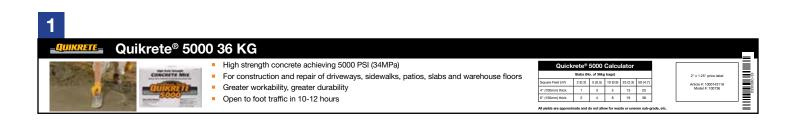


EFFECTIVE: Jan 12, 2017 **PAGE:** 1 of 30

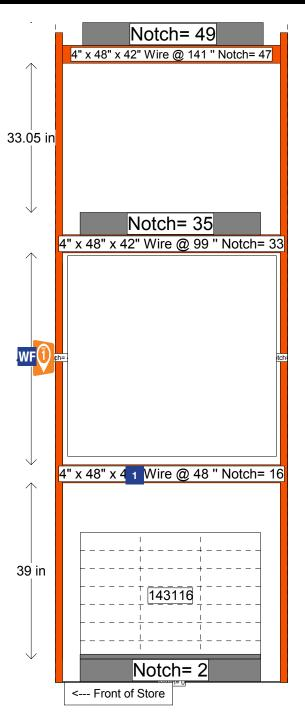




- [Wayfinding Violator] Install Wayfinding Violator using wayfinding clip so bottom edge is 71" above the floor
- [Beam Labels] Remove any old beam labels (if applicable) and place label on the beam below the product For products on bottom shelf, place label on the beam above the product



EFFECTIVE: Jan 12, 2017 **PAGE:** 2 of 30

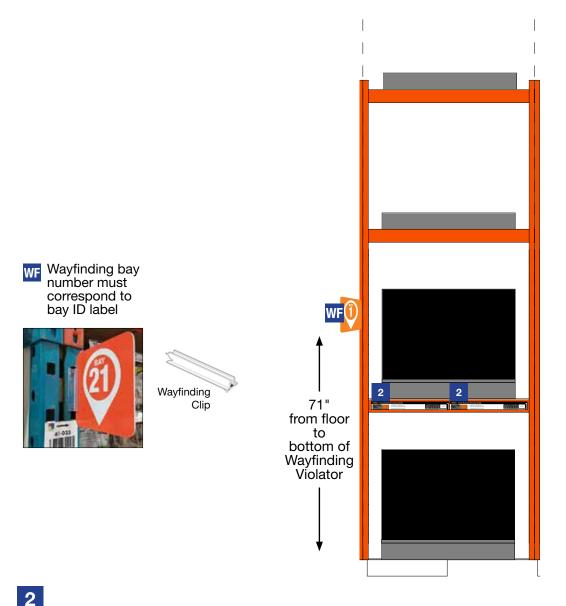


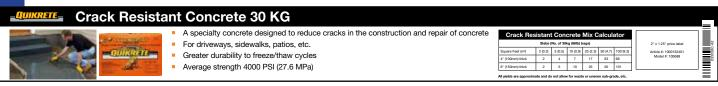
In Bay Signage Requirements

Item #	Part #	Description	Quantity	HD Article #	Hardware Requirements	How to Order
1	D22028C-53	Quikrete® 5000 36 KG	1	1000143116	-	ePOP
WF	Varies by bay ID #	Wayfinding Violator	1	-	Wayfinding Clip	ePOP
-	124-300TESA	Wayfinding Clip	1	-	-	ePOP



EFFECTIVE: Jan 12, 2017 **PAGE:** 3 of 30

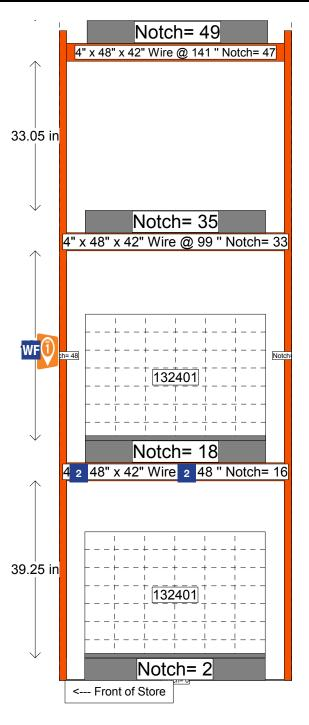




- [Wayfinding Violator] Install Wayfinding Violator using wayfinding clip so bottom edge is 71" above the floor
- [Beam Labels] Remove any old beam labels (if applicable) and place label on the beam below the product For products on bottom shelf, place label on the beam above the product



EFFECTIVE: Jan 12, 2017 **PAGE:** 4 of 30

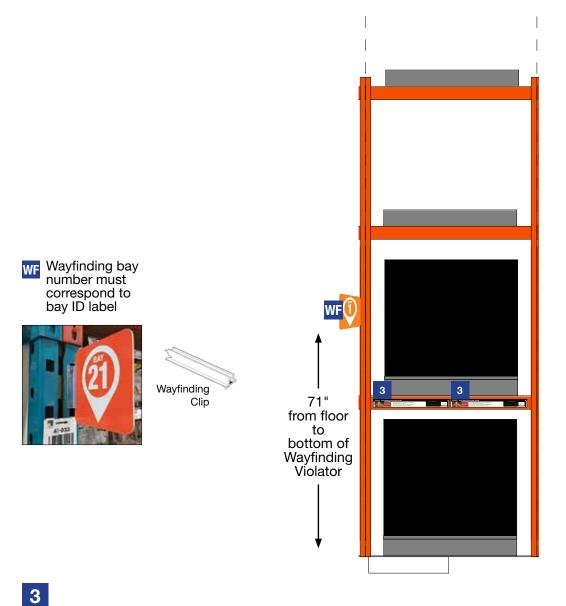


In Bay Signage Requirements

Item #	Part #	Description	Quantity	HD Article #	Hardware Requirements	How to Order
2	D22028C-62	Crack Resistant Concrete 30 KG	2	1000132401	-	ePOP
WF	Varies by bay ID #	Wayfinding Violator	1	-	Wayfinding Clip	ePOP
-	124-300TESA	Wayfinding Clip	1	-	-	ePOP



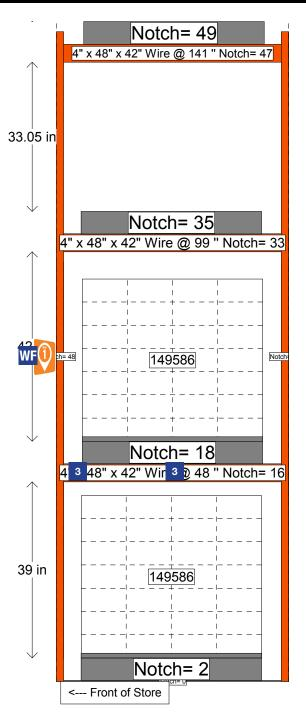
EFFECTIVE: Jan 12, 2017 **PAGE:** 5 of 30



- [Wayfinding Violator] Install Wayfinding Violator using wayfinding clip so bottom edge is 71" above the floor
- [Beam Labels] Remove any old beam labels (if applicable) and place label on the beam below the product For products on bottom shelf, place label on the beam above the product



EFFECTIVE: Jan 12, 2017 **PAGE:** 6 of 30

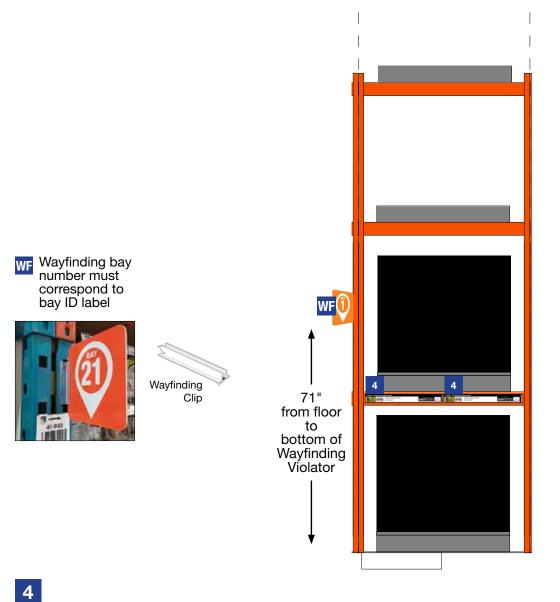


In Bay Signage Requirements

Item #	Part #	Description	Quantity	HD Article #	Hardware Requirements	How to Order
3	D22028C-34	Fast-Setting Concrete 30 KG	2	1000149586	-	ePOP
WF	Varies by bay ID #	Wayfinding Violator	1	-	Wayfinding Clip	ePOP
-	124-300TESA	Wayfinding Clip	1	-	-	ePOP



EFFECTIVE: Jan 12, 2017 **PAGE:** 7 of 30

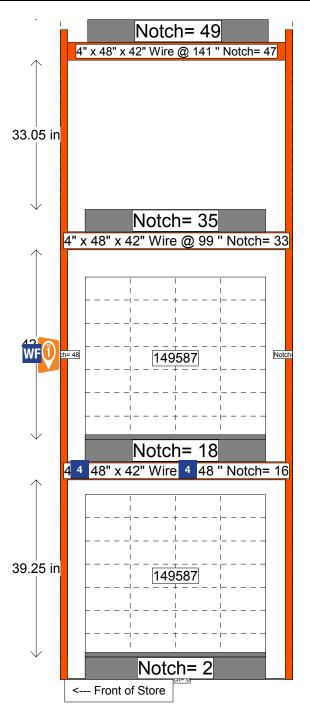


Pence N' Post Mix 30 KG • A fast setting concrete for setting of posts • A fast setting concrete for setting of posts • Sets all kinds of posts in 20-40 minutes • Sets all kinds of posts in 20-40 minutes • No need to brace posts • 4000 PSI (27.6 MPa)

- [Wayfinding Violator] Install Wayfinding Violator using wayfinding clip so bottom edge is 71" above the floor
- [Beam Labels] Remove any old beam labels (if applicable) and place label on the beam below the product For products on bottom shelf, place label on the beam above the product



EFFECTIVE: Jan 12, 2017 **PAGE:** 8 of 30

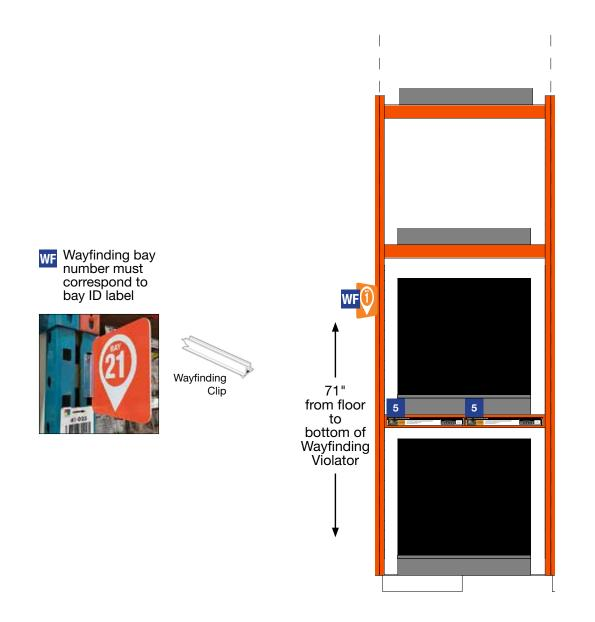


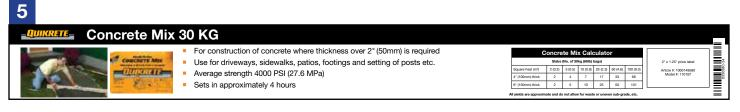
In Bay Signage Requirements

Item #	Part #	Description	Quantity	HD Article #	Hardware Requirements	How to Order
4	D22028C-32	Fence N' Post Mix 30 KG	2	1000149587	-	ePOP
WF	Varies by bay ID #	Wayfinding Violator	1	-	Wayfinding Clip	ePOP
-	124-300TESA	Wayfinding Clip	1	-	-	ePOP



EFFECTIVE: Jan 12, 2017 **PAGE:** 9 of 30

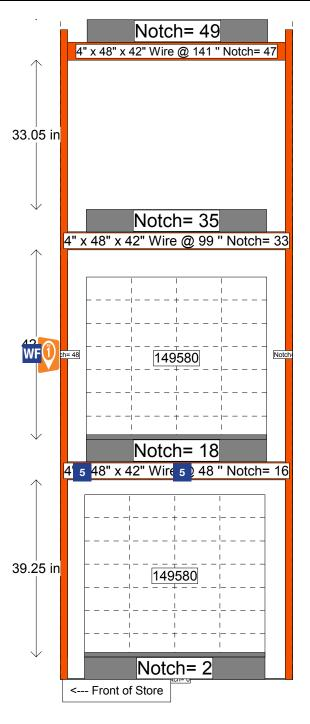




- [Wayfinding Violator] Install Wayfinding Violator using wayfinding clip so bottom edge is 71" above the floor
- [Beam Labels] Remove any old beam labels (if applicable) and place label on the beam below the product For products on bottom shelf, place label on the beam above the product



EFFECTIVE: Jan 12, 2017 **PAGE:** 10 of 30

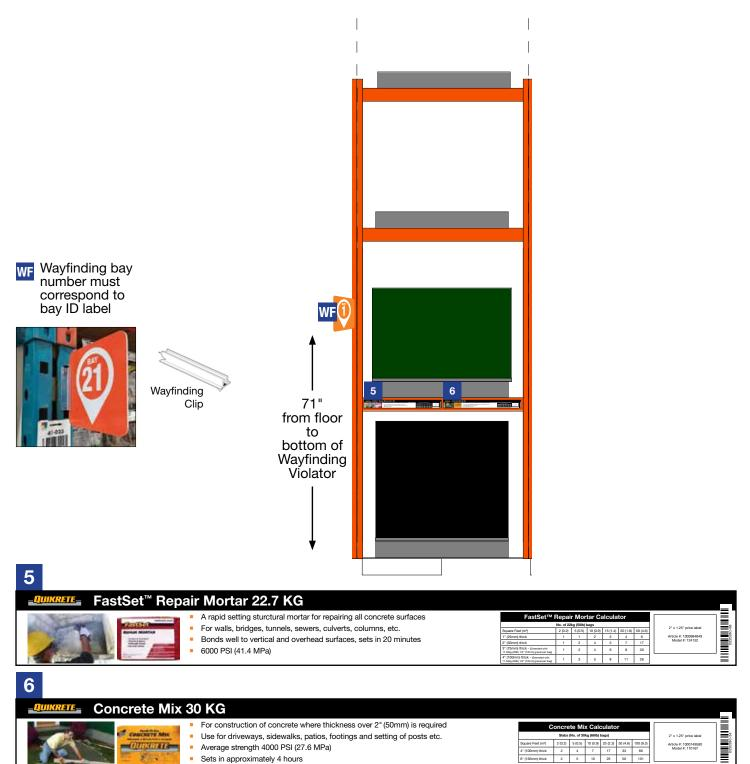


In Bay Signage Requirements

Item #	Part #	Description	Quantity	HD Article #	Hardware Requirements	How to Order
5	D22028C-54	Quikrete® Concrete Mix 30 KG	2	1000149580	-	ePOP
WF	Varies by bay ID #	Wayfinding Violator	1	-	Wayfinding Clip	ePOP
-	124-300TESA	Wayfinding Clip	1	-	-	ePOP



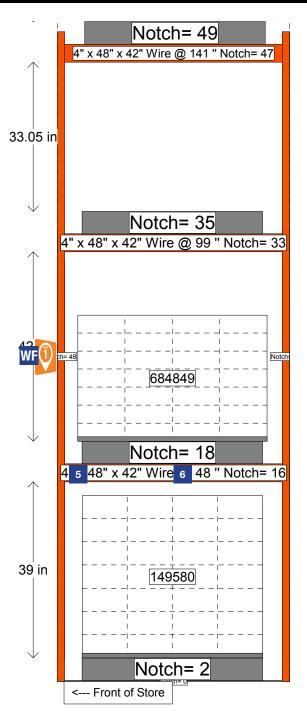
EFFECTIVE: Jan 12, 2017 **PAGE:** 11 of 30



- [Wayfinding Violator] Install Wayfinding Violator using wayfinding clip so bottom edge is 71" above the floor
- [Beam Labels] Remove any old beam labels (if applicable) and place label on the beam below the product
- For products on bottom shelf, place label on the beam above the product



EFFECTIVE: Jan 12, 2017 **PAGE:** 12 of 30

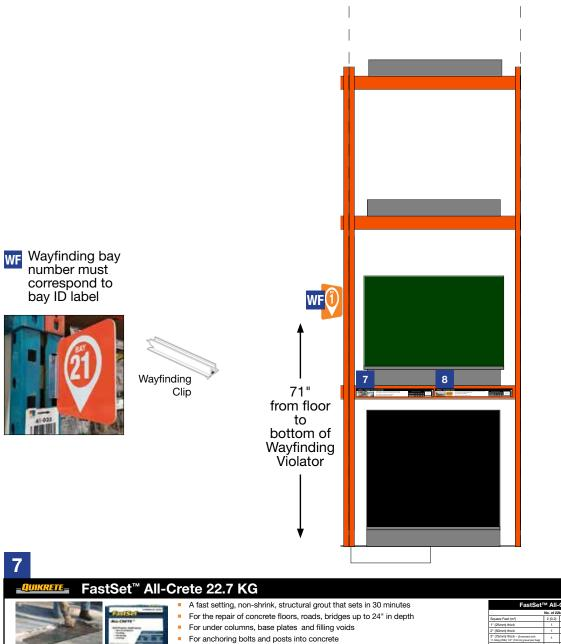


In Bay Signage Requirements

Item #	Part #	Description	Quantity	HD Article #	Hardware Requirements	How to Order
5	D22028C-68	Quikrete® FastSet™ Repair Mortar 22.7 KG	1	1000684849	-	ePOP
6	D22028C-54	Quikrete® Concrete Mix 30 KG	1	1000149580	-	ePOP
WF	Varies by bay ID #	Wayfinding Violator	1	-	Wayfinding Clip	ePOP
-	124-300TESA	Wayfinding Clip	1	-	-	ePOP



EFFECTIVE: Jan 12, 2017 **PAGE:** 13 of 30



All-	Crete	Calc	ulator				
. of 22	kg (50lb) I	sags				2" x 1.25" price label	\equiv
(0.2)	5 (0.5)	10 (0.9)	15 (1.4)	20 (1.8)	50 (4.6)	2 x 125 price label	
1	1	2	3	4	9	Article #: 1000684847 Model #: 158553	
1	2	4	5	7	17	Model #: 158553	
1	2	4	6	8	20		
1	3	5	8	11	26		
1	3	5	8	11	26		

U										
- <mark></mark>	Sand Mix 30									
1e	Condi Inte	 For repairing or resurfacing damaged concrete where up to 2" thickness is required Use on driveways, sidewalks, patios and slabs Use with concrete acrylic fortifier 	here up to 2" thickness is required	Sand/Topping Mix Calculator						
	Contraction of the local division of the loc		No. of 30kg (66 lb)	<u> </u>					2" x 1.25" price label	
				Square Feet (m²) 1° (25mm) thick	5 (0.5)	2	20 (1.9)	35 (3.3)	50 (4.7) 8	Article #: 1000149585 Model #: 110330
	BALL PARTY	000 PSI (27.6 MPa) sets in approx. 4 hours		2" (50mm) thick	2	4	7	12	17	
No.	and the second s			All yields are approximate and do	not allow fo	or waste	or uneve	n sub-grad	de, etc.	

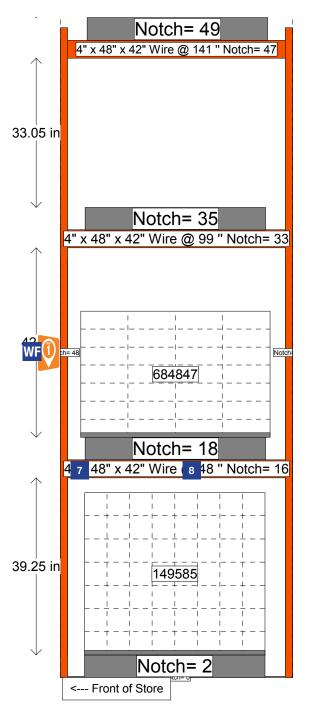
Instructions:

8

- [Wayfinding Violator] Install Wayfinding Violator using wayfinding clip so bottom edge is 71" above the floor
- [Beam Labels] Remove any old beam labels (if applicable) and place label on the beam below the product
- For products on bottom shelf, place label on the beam above the product



EFFECTIVE: Jan 12, 2017 **PAGE:** 14 of 30

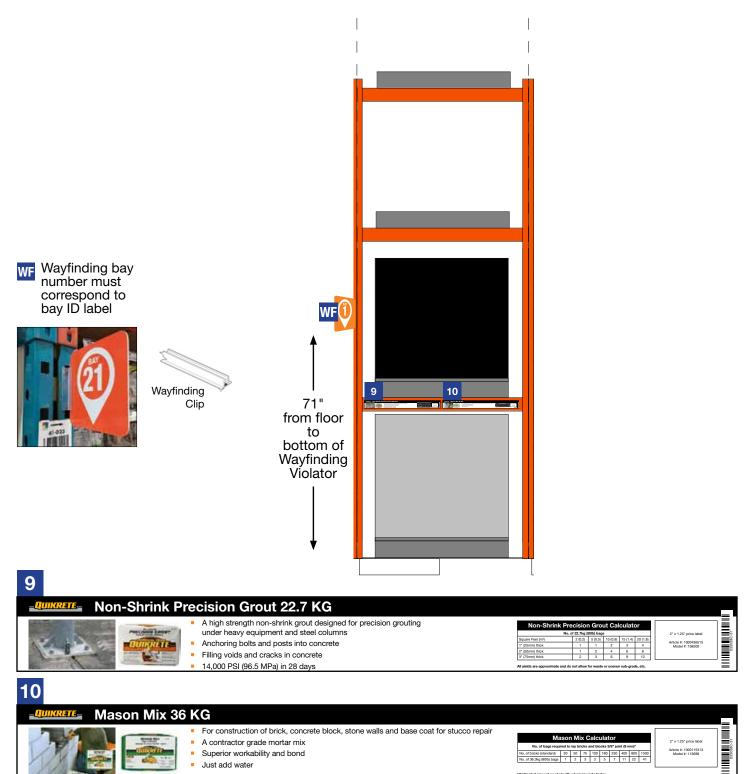


In Bay Signage Requirements

Item #	Part #	Description	Quantity	HD Article #	Hardware Requirements	How to Order
7	D22028C-69	Quikrete® FastSet™ All-Crete 22.7 KG	1	1000684847	-	ePOP
8	D22028C-56	Quikrete® Sand Mix 30 KG	1	1000149585	-	ePOP
WF	Varies by bay ID #	Wayfinding Violator	1	-	Wayfinding Clip	ePOP
-	124-300TESA	Wayfinding Clip	1	-	-	ePOP



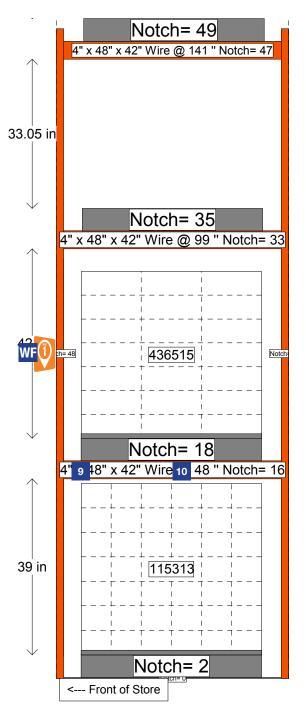
EFFECTIVE: Jan 12, 2017 **PAGE:** 15 of 30



- [Wayfinding Violator] Install Wayfinding Violator using wayfinding clip so bottom edge is 71" above the floor
- [Beam Labels] Remove any old beam labels (if applicable) and place label on the beam below the product For products on bottom shelf, place label on the beam above the product



EFFECTIVE: Jan 12, 2017 **PAGE:** 16 of 30




In Bay Signage Requirements

Item #	Part #	Description	Quantity	HD Article #	Hardware Requirements	How to Order
9	D22028C-57	Quikrete® Non-Shrink Precision Grout 22.7 KG	1	1000436515	-	ePOP
10	D22028C-31	Quikrete® Mason Mix 36 KG	1	1000115313	-	ePOP
WF	Varies by bay ID #	Wayfinding Violator	1	-	Wayfinding Clip	ePOP
-	124-300TESA	Wayfinding Clip	1	-	-	ePOP



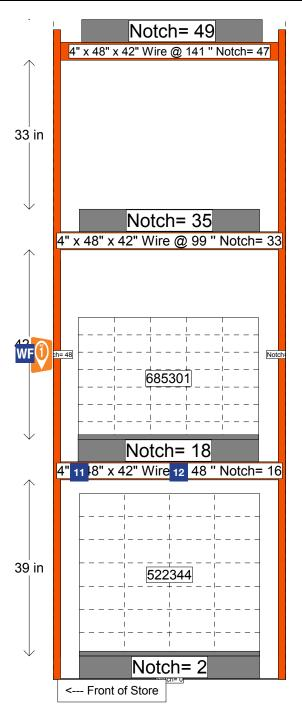
EFFECTIVE: Jan 12, 2017 **PAGE:** 17 of 30



- [Wayfinding Violator] Install Wayfinding Violator using wayfinding clip so bottom edge is 71" above the floor
- [Beam Labels] Remove any old beam labels (if applicable) and place label on the beam below the product
- For products on bottom shelf, place label on the beam above the product



EFFECTIVE: Jan 12, 2017 **PAGE:** 18 of 30

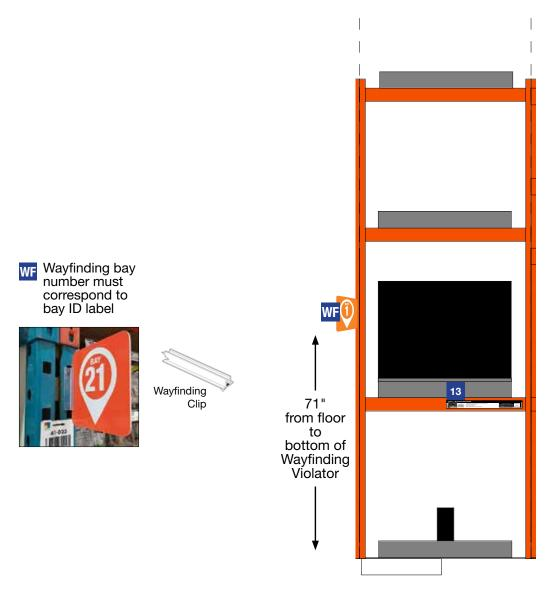



In Bay Signage Requirements

Item #	Part #	Description	Quantity	HD Article #	Hardware Requirements	How to Order
11	D22028C-65	Quikrete® Quikwall® 22.7 KG	1	1000685301	-	ePOP
12	D22028C-35	Quikrete® Parging Mix 30 KG	1	1000522344	-	ePOP
WF	Varies by bay ID #	Wayfinding Violator	1	-	Wayfinding Clip	ePOP
-	124-300TESA	Wayfinding Clip	1	-	-	ePOP



EFFECTIVE: Jan 12, 2017 **PAGE:** 19 of 30

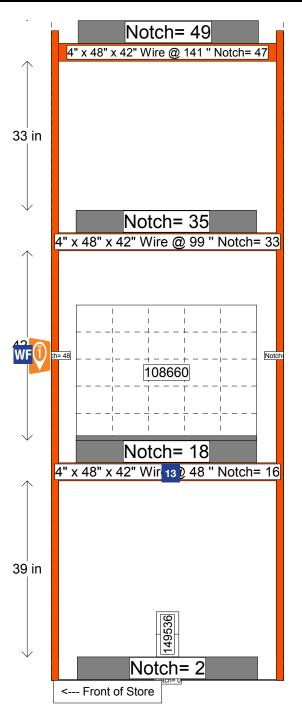




- [Wayfinding Violator] Install Wayfinding Violator using wayfinding clip so bottom edge is 71" above the floor
- [Beam Labels] Remove any old beam labels (if applicable) and place label on the beam below the product
- For products on bottom shelf, place label on the beam above the product



EFFECTIVE: Jan 12, 2017 **PAGE:** 20 of 30

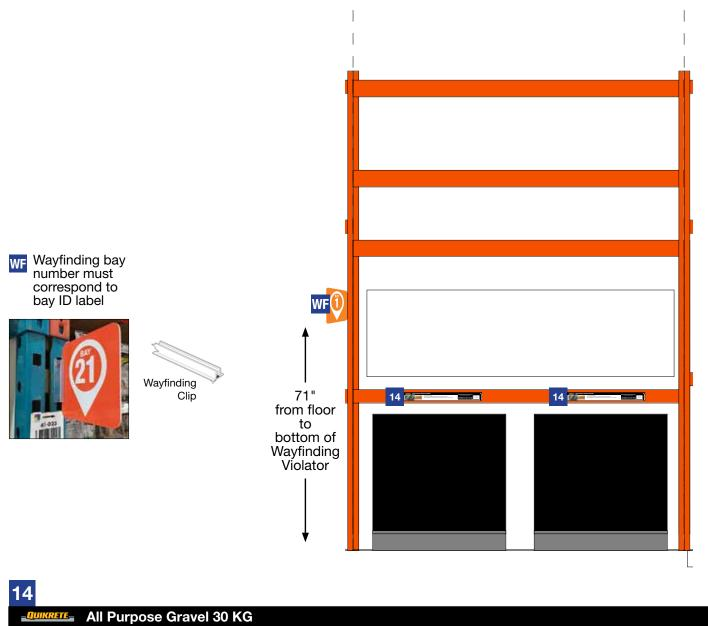


In Bay Signage Requirements

Item #	Part #	Description	Quantity	HD Article #	Hardware Requirements	How to Order
13	D22028C-66	Quikrete® All Puprpose Sand 20 KG	1	1000149536	-	ePOP
WF	Varies by bay ID #	Wayfinding Violator	1	-	Wayfinding Clip	ePOP
-	124-300TESA	Wayfinding Clip	1	-	-	ePOP



EFFECTIVE: Jan 12, 2017 **PAGE:** 21 of 30

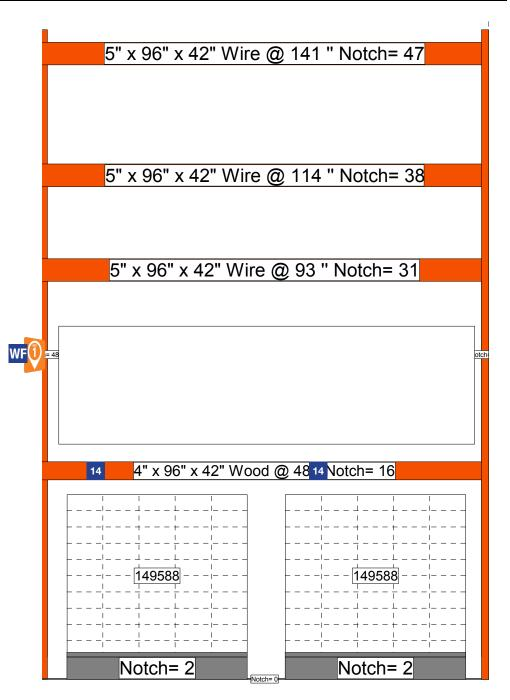


All Purpose Gravel 30 KG • A multi purpose gravel • A multi purpose gravel • Gordrainage, landscaping, walkways, window wells, ponds, etc. • Basic ingredient to be mixed with sand and portland cement to make concrete

- [Wayfinding Violator] Install Wayfinding Violator using wayfinding clip so bottom edge is 71" above the floor
- [Beam Labels] Remove any old beam labels (if applicable) and place label on the beam below the product For products on bottom shelf, place label on the beam above the product



EFFECTIVE: Jan 12, 2017 **PAGE:** 22 of 30

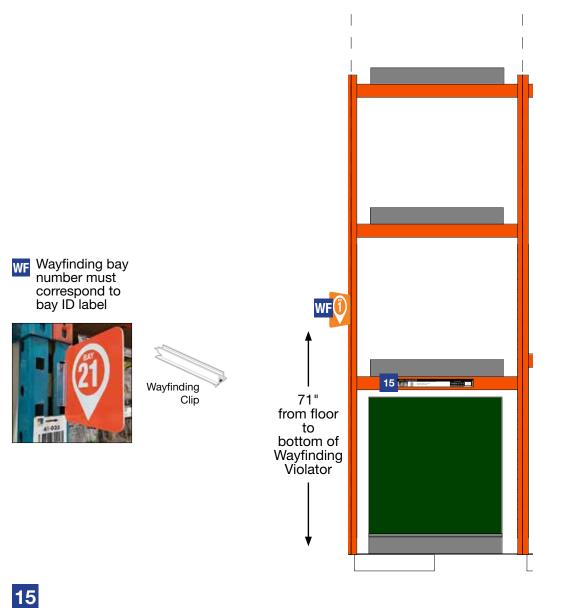


In Bay Signage Requirements

Item #	Part #	Description	Quantity	HD Article #	Hardware Requirements	How to Order
14	D22028C-42	Quikrete® All Purpose Gravel 30 KG	2	1000149588	-	ePOP
WF	Varies by bay ID #	Wayfinding Violator	1	-	Wayfinding Clip	ePOP
-	124-300TESA	Wayfinding Clip	1	-	-	ePOP



EFFECTIVE: Jan 12, 2017 **PAGE:** 23 of 30

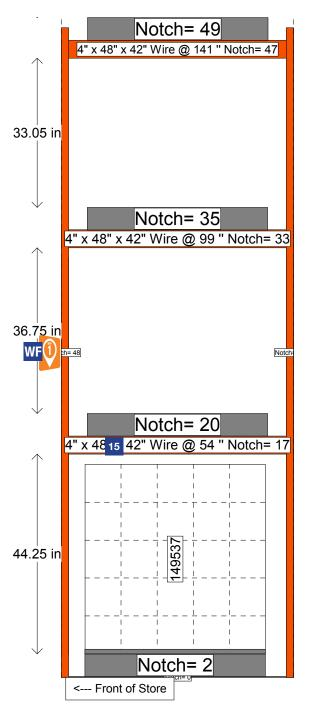




- [Wayfinding Violator] Install Wayfinding Violator using wayfinding clip so bottom edge is 71" above the floor
- [Beam Labels] Remove any old beam labels (if applicable) and place label on the beam below the product
- For products on bottom shelf, place label on the beam above the product



EFFECTIVE: Jan 12, 2017 **PAGE:** 24 of 30

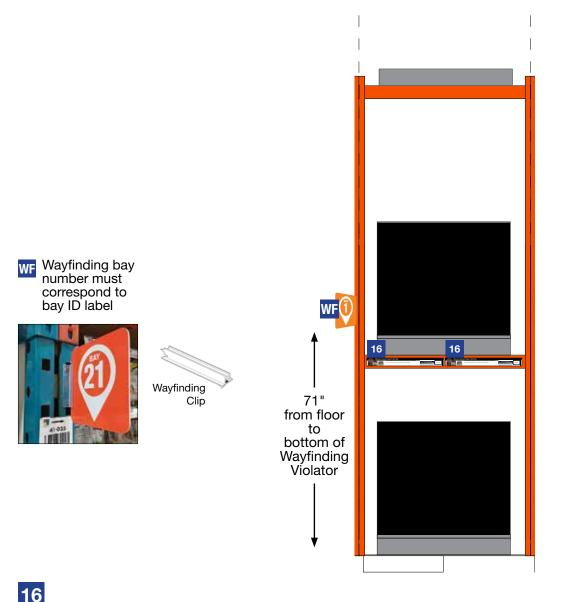



In Bay Signage Requirements

Item #	Part #	Description	Quantity	HD Article #	Hardware Requirements	How to Order
15	D22028C-60	Quikrete® Play Sand 30 KG	1	1000149537	-	ePOP
WF	Varies by bay ID #	Wayfinding Violator	1	-	Wayfinding Clip	ePOP
-	124-300TESA	Wayfinding Clip	1	-	-	ePOP



EFFECTIVE: Jan 12, 2017 **PAGE:** 25 of 30

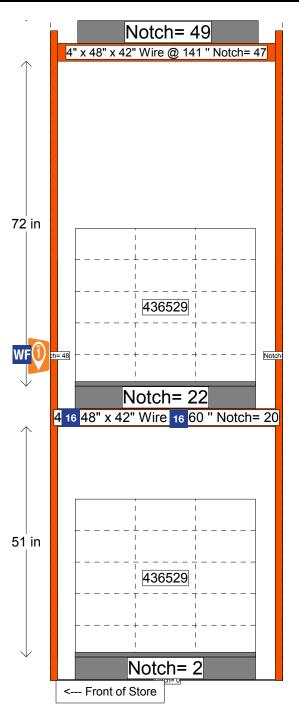




- [Wayfinding Violator] Install Wayfinding Violator using wayfinding clip so bottom edge is 71" above the floor
- [Beam Labels] Remove any old beam labels (if applicable) and place label on the beam below the product
- For products on bottom shelf, place label on the beam above the product



EFFECTIVE: Jan 12, 2017 **PAGE:** 26 of 30

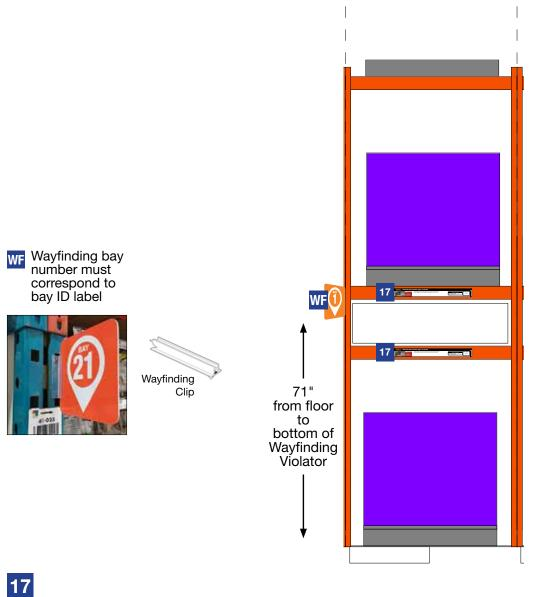


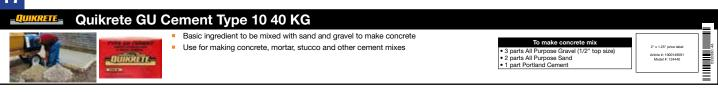
In Bay Signage Requirements

Item #	Part #	Description	Quantity	HD Article #	Hardware Requirements	How to Order
16	D22028C-50	Quikrete® Masonry Cement Type S 33.3 KG	2	1000436529	-	ePOP
WF	Varies by bay ID #	Wayfinding Violator	1	-	Wayfinding Clip	ePOP
-	124-300TESA	Wayfinding Clip	1	-	-	ePOP



EFFECTIVE: Jan 12, 2017 **PAGE:** 27 of 30

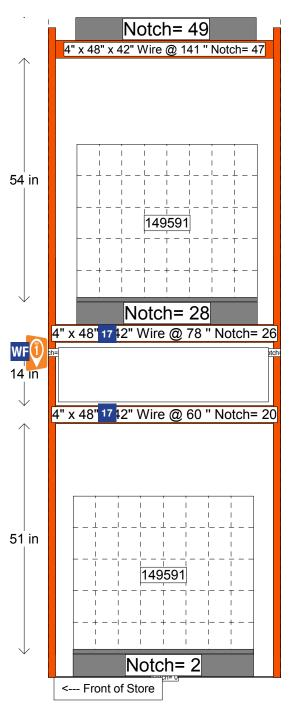




- [Wayfinding Violator] Install Wayfinding Violator using wayfinding clip so bottom edge is 71" above the floor
- [Beam Labels] Remove any old beam labels (if applicable) and place label on the beam below the product
- For products on bottom shelf, place label on the beam above the product



EFFECTIVE: Jan 12, 2017 **PAGE:** 28 of 30

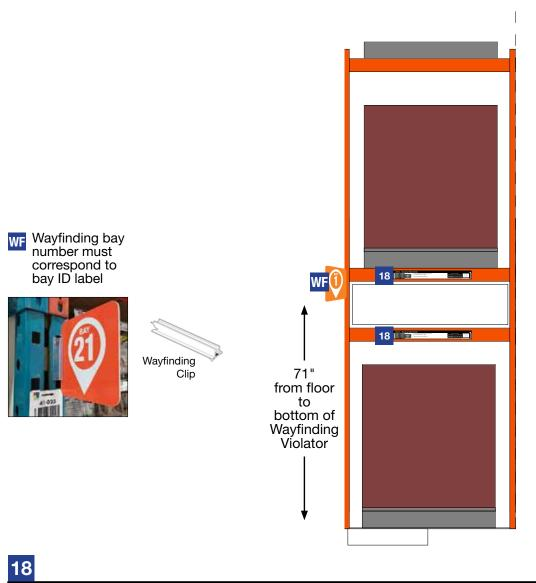


In Bay Signage Requirements

Item #	Part #	Description	Quantity	HD Article #	Hardware Requirements	How to Order
17	D22028C-46	Quikrete® GU Cement Type 10 40 KG	2	1000149591	-	ePOP
WF	Varies by bay ID #	Wayfinding Violator	1	-	Wayfinding Clip	ePOP
-	124-300TESA	Wayfinding Clip	1	-	-	ePOP



EFFECTIVE: Jan 12, 2017 **PAGE:** 29 of 30

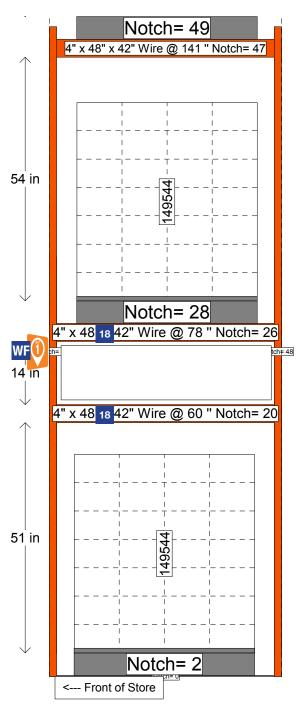




- [Wayfinding Violator] Install Wayfinding Violator using wayfinding clip so bottom edge is 71" above the floor
- [Beam Labels] Remove any old beam labels (if applicable) and place label on the beam below the product
- For products on bottom shelf, place label on the beam above the product



EFFECTIVE: Jan 12, 2017 **PAGE:** 30 of 30



In Bay Signage Requirements

Item #	Part #	Description	Quantity	HD Article #	Hardware Requirements	How to Order
18	D22028C-40	Quikrete® Blacktop Patch 30 KG	2	1000149544	-	ePOP
WF	Varies by bay ID #	Wayfinding Violator	1	-	Wayfinding Clip	ePOP
-	124-300TESA	Wayfinding Clip	1	-	-	ePOP